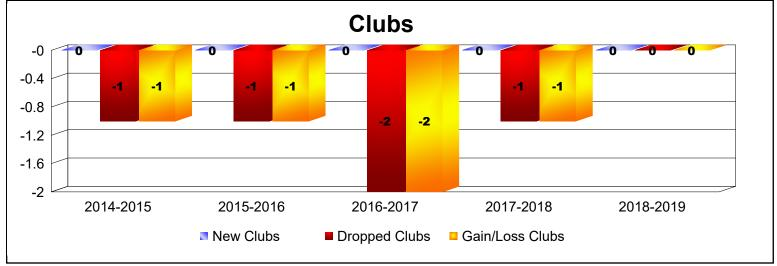
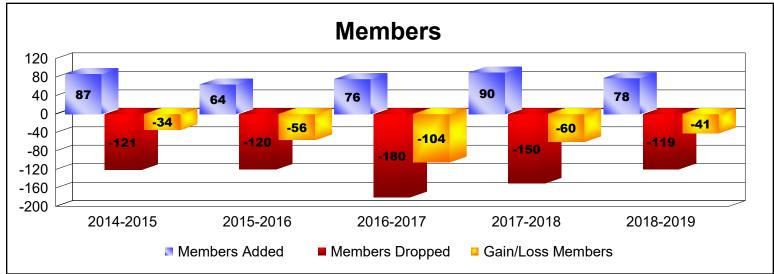
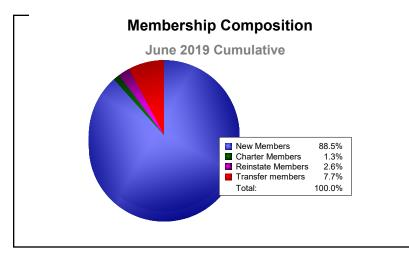
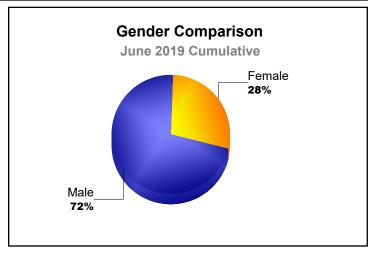
District 11 E2 As of June 2019 Cumulative

Year	New Clubs	Dropped Clubs	Gain/ Loss Clubs	New Members	Charter Members	Reinstate Members	Transfer Members	Total Member Added	Total Members Dropped	Gain/ Loss Members
2014-2015	0	-1	-1	67	0	14	6	87	-121	-34
2015-2016	0	-1	-1	59	0	5	0	64	-120	-56
2016-2017	0	-2	-2	66	0	3	7	76	-180	-104
2017-2018	0	-1	-1	83	0	4	3	90	-150	-60
2018-2019	0	0	0	69	1	2	6	78	-119	-41
Average	0	-1	-1	69	0	6	4	79	-138	-59









MBR0065 Page 1 of 1 10/23/2019 1:29:16PM